



LM-79-08 Test Report

For

L-TECH CORPORTION

(Brand Name:L-TECH CORP)

SHAOGANGTOU DISTRICT.QIAOTOU TOWN.DONGGUAN CITY.GUANGDONG PROVINCE,CHINA

LED Luminaires

Model name(s): SSLKT603-4090 SSLKT600-4090

Representative (Tested) Model: SSLKT603-4090

Model Different: Model SSLKT603-4090 is the same with SSLKT600-4090 except there is stripe on the housing of model SSLKT603-4090

Test & Report By:

Bill Luo

Review By:

Engineer: Bill Luo

Manager: Tommy Liang

Tommy Liang

Date: Jul.28,2017

Note: This report does not imply product certification, approval, or endorsement by NVLAP, NIST, or any agency of the Federal Government.

Laboratory: Standard-Tech Co. Ltd Testing Center NVLAP CODE: 201011-0

STANDARD-TECH





Report No.: GZE1705005-H-H1

1.1 Product Information:

Organization Name	L-TECH CORPORTION	
Brand Name	L-TECH CORP	
Model Number	SSLKT603-4090	
SKU (if available)	N/A	
Type of Luminaire	IEDI : :	
(for integral lamps, list base type and lamp type)	LED Luminaires	
Rated Voltage / Frequency	120 Vac, 50/60 Hz	
Nominal Power	18W	
Rated Initial Lamp Lumen		
Declared CCT	4000K	
LED Manufacturer	Edison Opto Corporation	
LED Model	2T03X5WW11000003	
Sample Number	GZE1705005-H-H4	
Luminaire Aperture (for downlights)		in.
Luminaire Length		mm
Luminaires Width		mm
Number of Units (modular products)	N/A	s

Photo





STANDARD-TECH



Report No.: GZE1705005-H-H1

1.2 Test Specifications:

Date of Receipt	Jul.13,2017		
Date of Test	Jul.18,2017		
	1. Total Luminous Flux		
	2. Luminous Efficacy		
Test item	3. Correlated Color Temperature		
Test item	4. Color Rendering Index		
	5. Chromaticity Coordinate		
	6. Electrical Parameters		
	1. IES LM-79-2008 Electrical and Photometric Measurements of		
	Solid-State Lighting Products		
	2. ANSI C78.377-2008 Specifications for the Chromaticity of Solid		
	State Lighting Products		
Reference Standard	3. CIE 13.3-1995 Method of Measuring and Specifying Colour		
	Rendering Properties of Light Sources		
	4. CIE 15-2004 Technical Report Colorimetry		
	5. IESNA LM-16-93 Practical Guide to Colorimetry of Light Source		
	6. IESNA TM-16-05 Technical Memorandum on Light Emitting		
	Diode (LED) Sources and Systems		
Reference Work Instruction	QD25		

1.3 Test Methods

1) Chromaticity Measurement – Sphere-Spectroradiometer Method:

Chromaticity parameters were measured using an integrating sphere, a spectroradiometer and software. The ambient temperature condition inside the sphere was maintained at 25° C \pm 1° C. The sample measurements were made using a spectroradiometer connected by a fiber optic cable and detector through the detector port of the integrating sphere. The sample was operated at 120 or rated Volts AC, 60Hz. It was stabilized before measurement was made. Chromaticity coordinates, correlated color temperature and color rendering index were calculated from the spectral power distribution taken at 5 nm intervals over the range of 380 to 780 nm.

2) Electrical Measurements:

Electrical parameters were measured using power meters incorporated in goniophotometer or sphere-spectroradiometer system. The ambient temperature surrounding the sample was maintained at 25° C \pm 1° C. The sample was operated at 120 or rated Volts AC, 60Hz. It was stabilized before measurement was made. Voltage, frequency, current, power, power factor and total harmonic distortion were measured by and read from the power meter.





2.1 Electrical, Photometric and Chromaticity Measurements

(Refer to Work Instruction QD25)

Test date	2017-07-18	Test Ambient:	25.2 ° C
Test Orientation	As intended	Stabilization Time (min)	90
Model Number	SSLKT603-4090		

Electrical Measurement:

Sample No.	Voltage (Vac)	Frequency (Hz)	Current (A)	Power (W)	Power Factor
GZE170500		60	0.1474	17.40	0.9839
5-H-H4	120.0	60	0.1474	17.40	0.9639

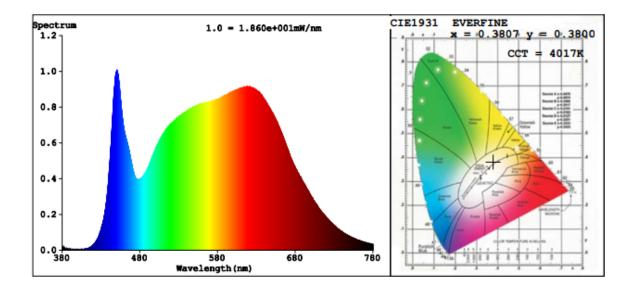
Chromaticity Measurement - Sphere-Spectroradiometer Method:

Parameter	Result		
Test Voltage (V)	120.0		
Frequency (Hz)	60		
CCT (K)	4017		
Duv	0.0015		
Chromaticity (x, y)	x=0.3807 y=0.3800		
Chromaticity (u', v')	u'=0.2240 v'=0.5031		
Color Rendering Index (CRI)	93.7		
R9	70		
Total Luminous (lm)	1128		
Luminous Efficacy (lm/W)	64.83		

Special Color Rendering Indices			
R1	94	R9	70
R2	96	R10	89
R3	96	R11	94
R4	94	R12	73
R5	93	R13	95
R6	93	R14	97
R7	96	R15	92
R8	89		



Spectral Power Distribution & Chromaticity Diagram







3. Test Equipment

Equipment ID	Equipment Name	Last Calibration Date	Next Calibration Date
ST-R-336	2 meter Integrating Sphere	2017-07-01	2018-06-30
ST-R-331	Spectral analysis system HAAS-2000	2017-07-01	2018-06-30
D204	Standard Lamp	2017-07-01	2018-06-30
PF2010	Power Meter for Integrating Sphere	2017-07-01	2018-06-30

Uncertainty:

Photometric Measurement (Sphere):1.74% Chromaticity Measurement(Sphere):14.3K

***** END OF REPORT *****

Laboratory: Standard-Tech Co. Ltd Testing Center NVLAP CODE: 201011-0